KS1 Parent Information Afternoon

Example timetable

	8:55 = 9:10am 9:10 - 9:30 9:30 = 10:15am 10:35 = 11:20 0 11:30 11:40 = 12:30								1.30-3.15							
						11.2	11.40									
MON PPA	Registration	Monday Circles	RWI		Maths	Smile for a mile	Spellings	English		Class story	PSHE	Music				
TUES	Registration/ Funky Fingers	Guided Reading	RWI	Break	Maths	Smile for a mile	Spellings	English	Lunch	Class story	Science		Daily reflection			
WEDS	Registration/ Funky Fingers	Guided Reading	RWI	ak (10.15 – 10.30am)	Maths	Smile for a mile	Spellings	English	(12.30 - 1.30pm)	Class story	Geography	PE	Daily reflection			
THURS	Registration/ Funky Fingers	Whole school assembly	RWI	-	Maths	Smile for a mile	Spellings	English		Class story and	Art	PE				
Æ	Parent Readers		RWI		Maths	Smile for a mile	Spellings	English		Class story	Guided Reading Cel		oly			

School Values

'Respectful, Responsible and Restorative' are the key themes that underpin our philosophy for behaviour at Vernon Park. Our school values are central to both our curriculum and to the day-day life of Vernon Park.

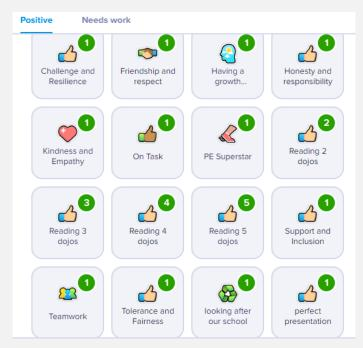
Kindness and Empathy
Friendship and Respect
Honesty and Responsibility
Tolerance and Fairness
Support and Inclusion
Challenge and Resilience

School rules

Be kind and helpful,
Be polite and respect everyone,
Look after our school and everything in it,
Have a growth mindset,
Be the best you can be.

We recognise that children respond more positively in their learning and behaviour to praise than sanction; therefore we aim to provide opportunity to celebrate academic, pastoral and sporting achievement for

everyone.



Phonics

Phonics at Vernon Park

At Vernon Park, we use the Read Write Inc (RWI) scheme as our phonics program.

It is a structured approach with handwriting and spelling aspects included that is taught each day.

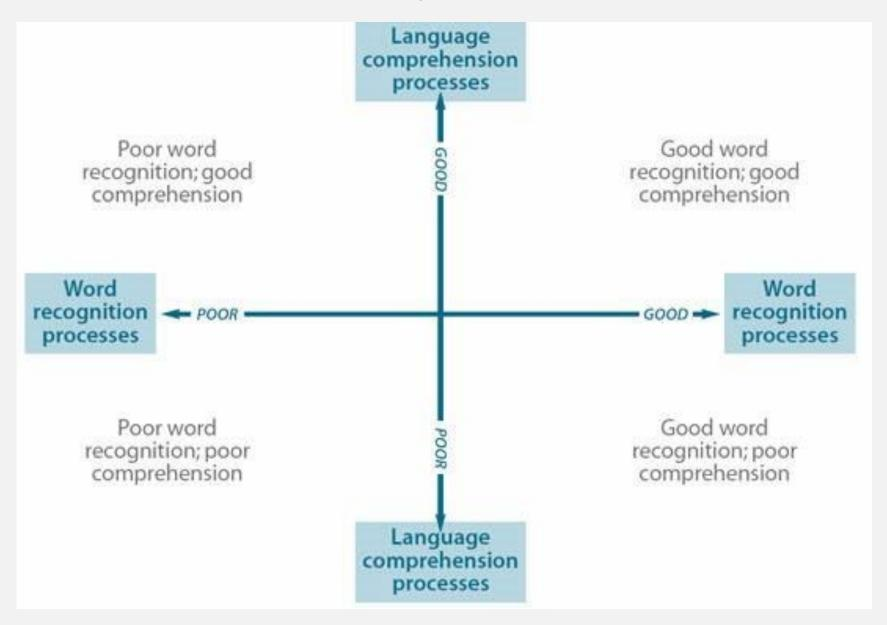
Synthetic phonics is the ability to convert a letter or letter group into sounds that are then blended together into a word.

Phonics in KS1

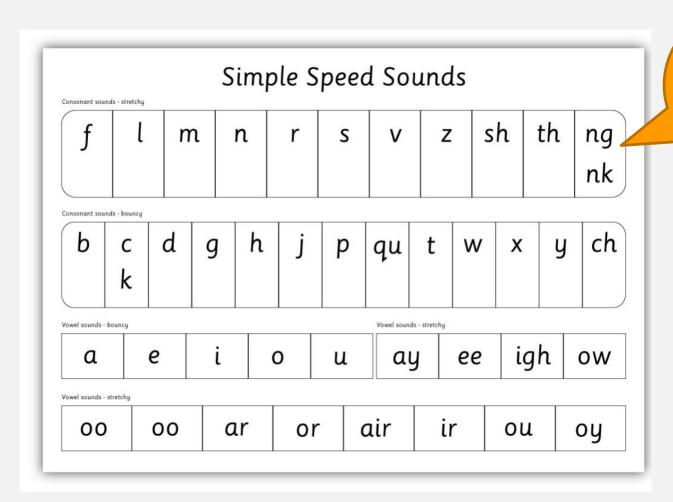
In Year 1, children continue to develop their phonic skills in readiness for taking the phonics screening check in the summer term.

Children who would still benefit from the programme in Year 2 and beyond continue learning phonics in this way, before focussing on grammar later on in the year.

Simple view of reading



Sounds — children learn the simple code first

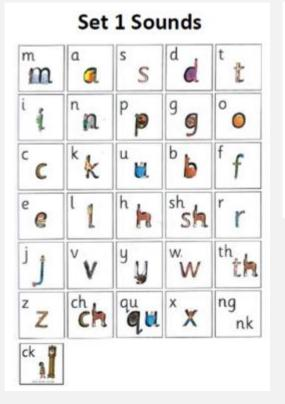


Special friends. Two letters one sound.

Speed Sounds: complex chart

The complex English alphabetic code

Consonants: stretch															
f	l		m	n		r	S	V		Z	5	sh	th		ng
ff	ll	r	nm	nn		rr	SS	ve		ZZ	9	ti			nk
ph	le	r	nb	kn		wr	se			s		ci			
3-3-11							с								
							ce								
Consonants: bounce															
Ь	С	c d		,	h	j	р	qu	1	t	w	w x		y	ch
bb	k	dd	9	9		9	рр		t	t	wh				tch
	ck					ge									
	ch														
Vowels					_							_			
a		е		i		О	u	a	ay		ee		igh		ow
		ea						á	-e	y			í-e		ô-e
									ai		еа		ie		oa
L											е		i		0
\equiv		AS .	I		T		76		T	_	Ι.				$\overline{}$
00	00	00 a				air	ir	ou		oy			ear		ure
u-e				oor		are	ur	ow		oi					
ue				ore			er								
ew				aw											
				au											J
	-										-				









Fred

Fred helps children learn to read

Fred can *only* talk in sounds...

(Fred can only say c_a_t , he can't say **cat**)

We call this "Fred Talk".



Blending

If children understand Fred talk they can blend orally.

Blending is needed for reading.

When reading a word we encourage children to follow three steps:

- 1. Identify the special friends
- 2. Fred talk
- 3. Read the word



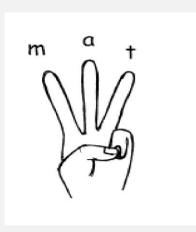
Spelling

Fred helps children learn to spell as well!

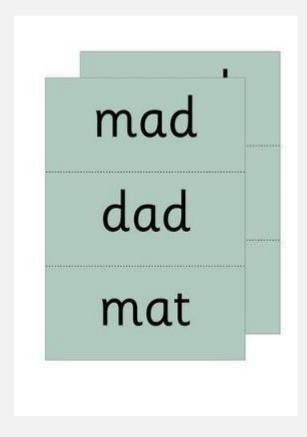
Children convert words into sounds


They press the sounds they hear on to their fingers...

We call this *Fred Fingers*

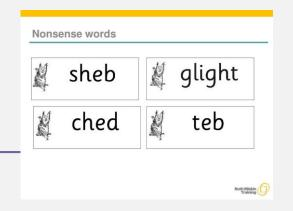


Green words and red words





Alien words



These words are made up.

They ensure that all children understand the sounds and don't just memorise words.

We assess children on real words and nonsense words to ensure that they have a full understanding.

Assessment

We assess children reading every day informally through hearing them read with their partner.

We formally assess each child every half term.

Children are the grouped grouped according to the stage they are at in the scheme.

Phonics screening statutory test

The children are tested on their set 1, 2 and 3 sounds through reading 20 real words and 20 nonsense words.

The pass mark is usually high — it currently is 32 out of 40.

If your child scores less than 32, they will re-take the check in the June of Year 2.

This will be administered by Mrs Calhoun.

Year 2 Grammar and Comprehension

Year 2 children who passed the Phonics screening last year will be focusing on grammar and comprehension through the RWI books.

The comprehension skills to focus on are:

Retrieval

Vocabulary

Prediction

Inference

Sequencing

Weekly guided reading in KS1 focuses on these reading skills:

Complete Comprehension

Key Stage 1 Skills



Read around the target word to see how it is being used in the text.



Use clues from the text and your own ideas to work out the answer.



Touch the answer in the text before you fish it out.



Decide what is most likely to happen next in the text.

Schofield&Sims



Find the events in the text before you put them in order.

Remember

- Read the whole question carefully.
- Find the key words in the question.
- Look for key words from the question in the text.
- Check that your answer matches the question.

For use with Complete Comprehension @Schofield & Sims Ltd, 2020

How can you help your child in KS1?

Sharing sounds, found at the front of their phonics book.

Reading their books that are sent home five times a week.

Children talk a lot about what they have read to show that they have understood what they have read.

Practising letter formation.

Read, read, read!

Handwriting

Handwriting

Correct letter formation should become an automatic habit.

Don't encourage your child to write too small or too quickly. Trying to enforce small handwriting too soon can lead to a very cramped style, which is then difficult to make fluent.

At the very end year 1, children will begin to join some pairs of letters within a word.

Letter formation

Correct letter formation for lower-case letters is as follows. The arrows show the direction of your child's pencil:

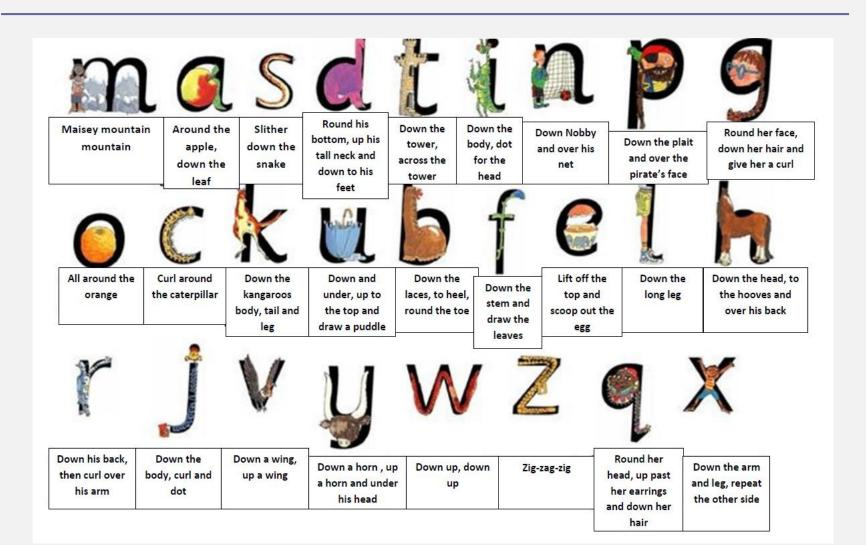


Year 2

Your child will learn all of the basic handwriting joins. However, if your child isn't confident forming all their letters yet, they should concentrate on this before they join.

Once a join has been introduced between pairs of letters (e.g. wh), your child will always be expected to copy the model showing those joined letter pairs whenever they write those letters.

In this way, they will gradually be introduced to the idea of joining more than one pair of letters within a word.



Maths



White Rose

Daily lessons in year groups

Maths Mastery

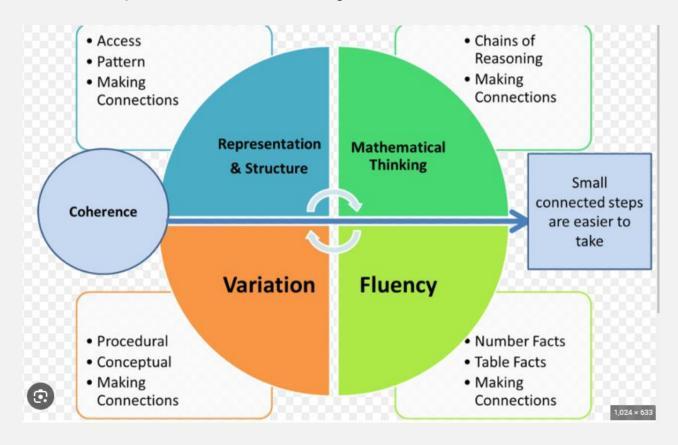


At Vernon Park, our teachers are working with the NCETM to become Mastery Specialists so that our pupils can master maths. Teaching for mastery is currently more widespread in primary schools across England, with around 9,000 primary schools engaging with their local Maths Hub, and over 850 primary teachers training as Mastery Specialists.

The Five Big Ideas

Behind all NCETM work in the field for teaching mastery are Five Big Ideas, all informed by research evidence and classroom experience.


The diagram below helps bind these ideas together.





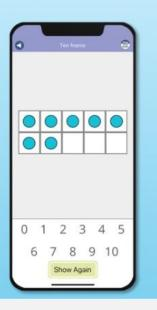


Free maths app

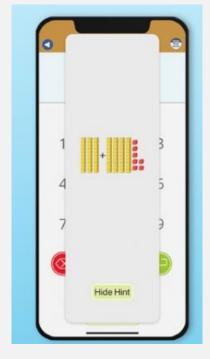


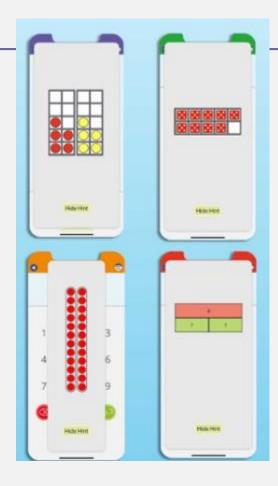


One minute practice a day can make all the difference.









Homework

Homework

Read 5 times each week.

Phonics sounds and handwriting practise.

Spelling Shed

, online safety

In addition to school-led workshops, we are very pleased to offer an online safety workshop with Local Authority lead, Tanya Cross. With the rise in online activity (and a 1000% increase of online safety cases since lockdown) we feel this is an essential opportunity for families to prepare themselves and work together to help keep our school community safe.